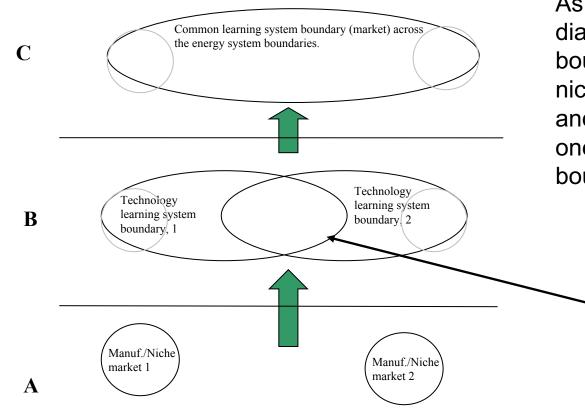


### Reflex workshop 8 Nov. 2017

**Thomas Martinsen** 



#### Evolving system boundary

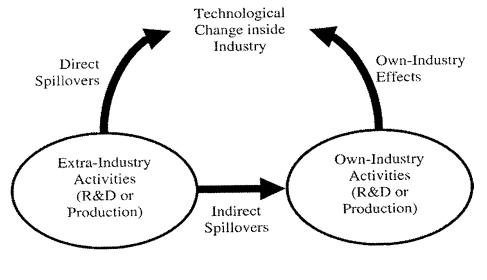


As we move up in the diagram the system boundaries of parallel niche markets overlap and eventually become one (global) system boundary

Kilde: Martinsen 2011

## Spillover - schematic flow diagram



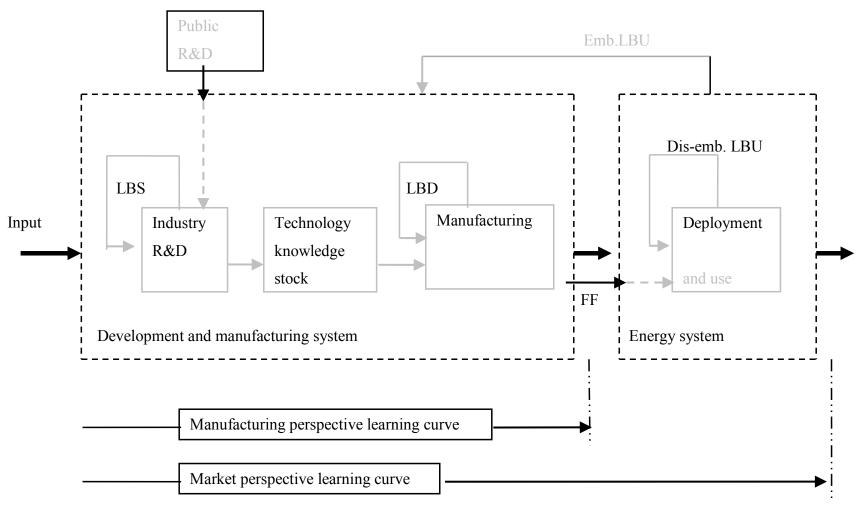


(Clarke et al. 2006)

What may be the influence of artifical intellegence?

## System boundaries and feedback mechanisms

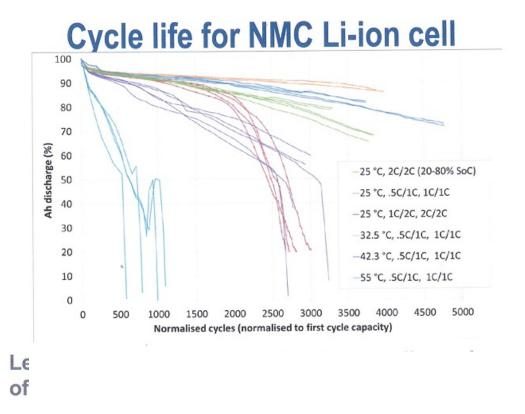


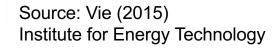


Source: Martinsen 2009, Based on figure 2.2 and 2.9 in IEA (2000), figure 2.3 and 3.1 in Neij et al. (2003).



#### **Battery degradation**





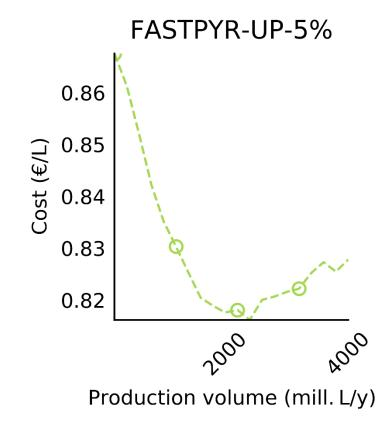
SmartGrids ERA-Net





# Experience versus increasing feedstock market price





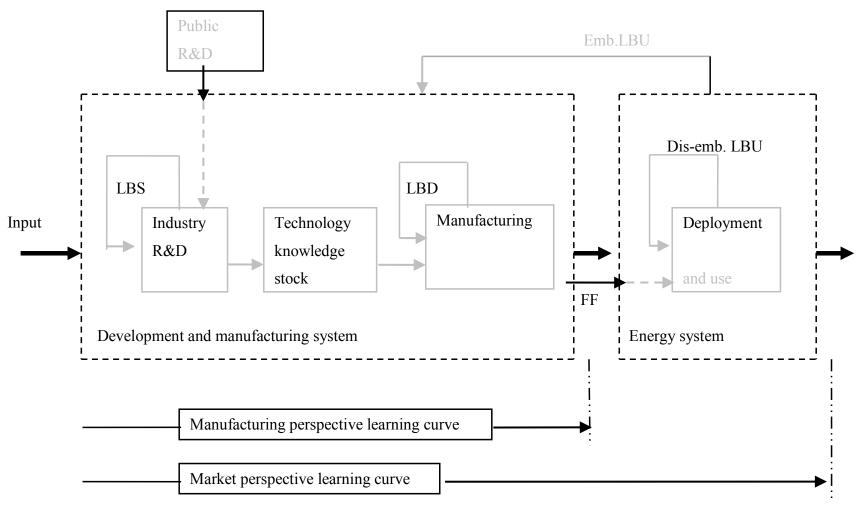
Balance between learning in production and increased cost because of rising feedstock cost.

Source: Mustapha et. al. 2017

6

## System boundaries and feedback mechanisms





Source: Martinsen 2009, Based on figure 2.2 and 2.9 in IEA (2000), figure 2.3 and 3.1 in Neij et al. (2003).